

Datasheet

Magnetic Sensor IC

Dual Outputs for both S and N-pole Low Power Hall-Effect Sensor IC



AS1820A

General Description

Using low power CMOS process, the AS1820A is designed for low power, high performance unipolar detection dual output hall-effect application, such as cover switch, contactless switch, solid state switch and lid close sensor etc battery operation. The hall IC integrated an on-chip hall voltage generator for magnetic sensing, a comparator that amplifiers the hall voltage, a chopper amplifier, a Schmitt trigger to provide switching hysteresis for noise rejection, and two complementary output.

The total power consumption of AS1820A is typically less than 4.0uA at 1.8V power supply. AS1820A is designed to respond to alternating North and South poles. White the magnetic flux density (B) is larger than operate point (B_{OP}), the output will be turned on (low), the output is held until the magnetic flux density (B) is lower than release point (B_{RP}), then turn off (high).

The device is available in DFN1014-4L and SOT343 Package and is rated over the -40°C to 85°C. The all packages are RoHS and Green compliant.

Features

- Input Voltage Range: 1.6V to 4.5V
- Micro-power consumption ideal for battery power applications
- Uniplar Operation, dual output
- Very high sensitivity hall sensor
- Low Power CMOS process technology
- Chopper stabilization amplifier stage
- Magnetic Sensitivity (typical)

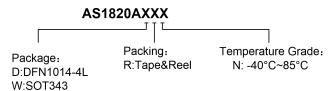
 B_{OPS}=28Gauss, B_{RPS}=18Gauss

 B_{OPN}= -28Gauss, B_{RPN}= -18Gauss
- Good RF noise immunity
- No need pull-up resistor
- Small Solution Size
- RoHS & Green Compliant
- DFN1014-4L & SOT343 Packages
- -40°C to +85 °C Temperature Range

Applications

- Cover switch in clam-shell cellular phones
- Cover switch in Notebook, PC/PAD
- Contact-less switch in consumer products
- Solid State Switch
- Handheld Wireless Handset Awake Switch
- Lid close sensor for battery-powered devise
- Magnet proximity sensor for reed switch replacement in low duty cycle applications
- DV, DSC, and White Goods

■ Ordering Information

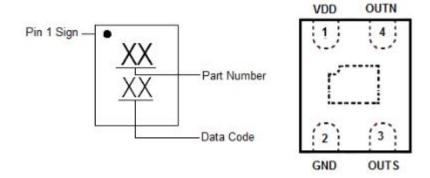


Part Number	B _{OP} (Gauss)	B _{RP} Gauss)	Package Type	Package Qty	Temperature	Eco Plan	Lead
AS1820ADRN	±28Gauss	±18Gauss	DFN1014-4L	7-in reel 3000pcs/reel	-40∼85℃	Green	Cu
AS1820ADRN-H	±28Gauss	±18Gauss	DFN1014-4L	7-in reel 3000pcs/reel	-40∼85℃	Green	Cu
AS1820AWRN	±28Gauss	±18Gauss	SOT343	7-in reel 3000pcs/reel	-40∼85℃	Green	Cu



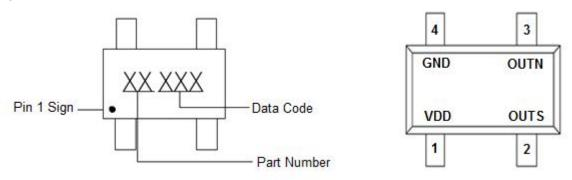
■ Marking & Pin Assignment

DFN1014-4L



Pin Name	Pin No. DFN1014-4L	I/O	Pin Function	
VDD	1	Р	Input Power Supply.	
GND	2	Р	Ground.	
OUTS	3	0	Output Pin for South Pole.	
OUTN	4	0	Output Pin for North Pole.	

SOT343



Pin Name	Pin No. SOT343	I/O	Pin Function	
VDD	1	Р	Input Power Supply.	
OUTS	2	0	Output Pin for South Pole.	
OUTN	3	0	Output Pin for North Pole.	
GND	4	Р	Ground.	

Typical Application Circuit

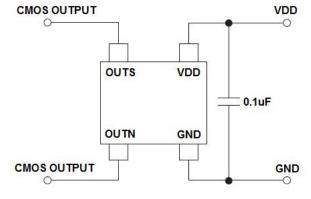
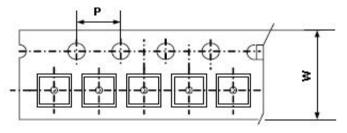
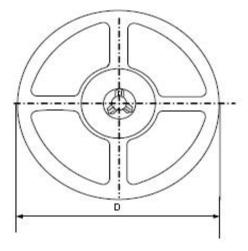


Figure 1, Typical Application Circuit of AS1820A

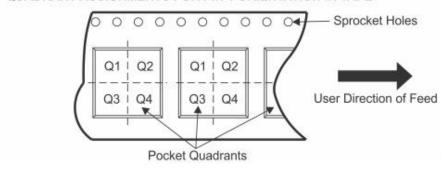


■ Tape and Reel Information





QUADRANT ASSIGNMENTS FOR PIN 1 ORIENTATION IN TAPE



Device	Package Type	SPQ	Carrier Width (W)	Pitch(P)	Reel Size(D)	Pin1 Quadrant
AS1820ADRN	DFN1014-4L	3000pcs	8.0±0.1 mm	4.0±0.1 mm	180±1 mm	Q2
AS1820ADRN-H	DFN1014-4L	3000pcs	8.0±0.1 mm	4.0±0.1 mm	180±1 mm	Q1
AS1820AWRN	SOT343	3000pcs	8.0±0.1 mm	4.0±0.1 mm	180±1 mm	Q1

^{*}All dimensions are nominal